# 209 Water Quality Report

# Protecting public health, preventing pollution

The Kitsap Public Health District's Water Pollution Identification and Correction (PIC) program protects public health and prevents fecal pollution in Kitsap County surface waters.



Health District staff sample dozens of streams and swimming beaches across the county for fecal bacteria, an indicator of fecal pollution caused by human or animal waste. Fecal pollution can carry viruses and harmful bacteria that make people sick.

We use water sampling results to notify the public of potential health risks, and to find and fix fecal pollution problems. This helps keep our streams, swimming beaches and shellfish beds safe and healthy for the public to enjoy.

Our Water Quality Report summarizes water quality monitoring results and highlights from the 2019 water year (Oct. 1, 2018 to Sept. 30, 2019).

#### **IN THIS REPORT**

- 2019 PIC Program Highlights
- Health Advisories for Streams
- 2019 Water Quality Monitoring Results and Standards



#### Monitoring Results by Area:

- Kingston/Upper Hood Canal
- Poulsbo/Liberty Bay
- Silverdale/Bremerton
- Port Orchard/Sinclair Inlet
- Burley/Olalla
- Seabeck/Hood Canal
- Water Quality in Lakes
- Pollution Sources and Prevention





## 2019 Water PIC Program Highlights





3,475 Water samples collected







206 Health advisory days for local lakes

6

Acres of shellfish beds upgraded

Education events participated in by PIC staff



## Burley/Minter Watersheds: A PIC Success Story

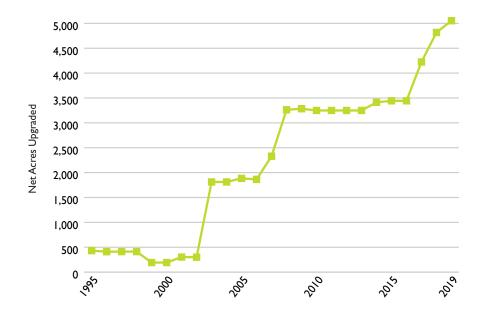
A decades-long effort to improve water quality in the Burley and Minter watersheds is showing results.

Bacteria levels have declined in many streams across the complex drainage system, which spans Kitsap and Pierce counties. Burley Creek — a stream with historically high bacteria levels — met the state freshwater standard for the first time in 2018, and again in 2019.

More than 50 failing septic systems were repaired within the watersheds between 2014 and 2017, helping to reduce fecal pollution. See *monitoring results on page 9*. We've never seen such low bacterial numbers since I started working here in the '90s.

Leslie Banigan Kitsap Public Health District

## Shellfish Harvesting Areas Approved



All creek systems in Kitsap County eventually drain into Puget Sound and many streams empty into shellfish growing areas. Because of this, pollution in surface water frequently contributes to contamination of shellfish beds.

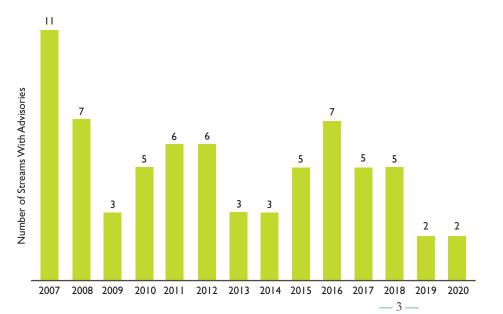
By reducing pollution in surface waters, the Health District's PIC program improves water quality in shellfish growing areas. Since PIC work began about 24 years ago, there has been a net increase of more than 5,000 acres of shellfish beds approved for harvest in Kitsap.

### Public Health Stream Advisories

The Health District issues public health advisories for streams that have ongoing problems with high bacteria levels during the summer. Advisories are posted to protect the health of people who might come into contact with stream water — especially children.

The Health District issues an advisory when fecal coliform (FC) bacteria in water samples collected over a three-year period exceeds a geometric mean value (GMV) of 270 FC per 100 milliliters. (See page 4 for an explanation of how FC bacteria are quantified.)

The number of public health advisories issued for streams in Kitsap has decreased dramatically since 2007.



#### Public health stream advisories issued by year





Based on sampling results from 2017-2019, public health advisories remain in effect for two streams:

- Lofall Creek (653 gmv)
- Ostrich Bay Creek (298 gmv)

### 2019 Water Quality Monitoring Results



## Explaining the state water quality standard

The Washington State Department of Ecology establishes standards for surface water quality. The freshwater standard is applied to "primary contact" water bodies, where people are likely to become submerged in water or ingest water through recreational activites such as wading and swimming.

The state standard for freshwater is based on the geometric mean value (GMV) of fecal coliform (FC) bacteria identified in 100 milliliter (100 ML) water samples. The geometric mean represents the central tendency of a dataset. Bacterial concentrations can be highly variable, so the geometric mean is useful for assessing trends.

#### Changes to the state standard

In prior years, some streams were assessed using a more stringent standard for "extraordinary primary contact." In 2019, that requirement was removed. As a result, more streams now meet the state standard.

#### The Freshwater Standard

Part I: Annual GMV <100 FC per 100ML

**Part 2:** Not more than 10% of all samples collected for calculating geomean > 200 FC/100 ML

This report notes how each stream performed under the state standard based on bacteria levels:

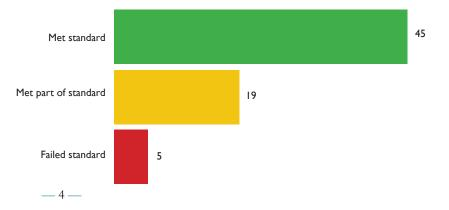


**Met standard:** The stream had **low bacteria** levels and met both parts of the standard.

Met part I of standard: The stream had periodic high bacteria levels and failed part 2 of the standard.

**Failed standard:** The stream had **high bacteria** levels and failed both parts of the standard.

#### Water quality status for Kitsap streams in 2019

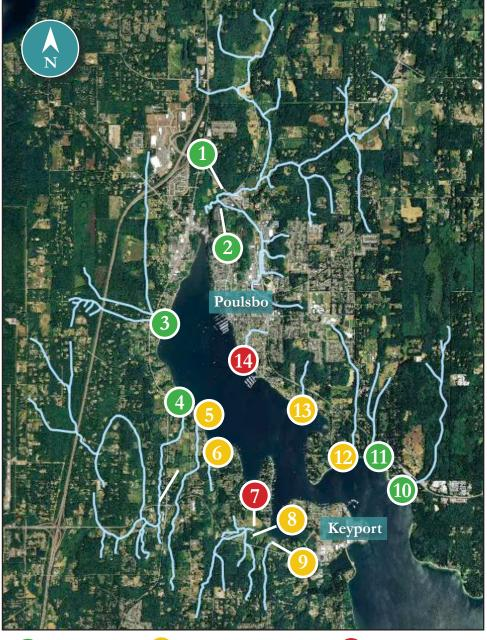


### 2019 Monitoring Results by Stream KINGSTON / UPPER HOOD CANAL



<sup>— 5 —</sup> 

## 2019 Monitoring Results by Stream POULSBO / LIBERTY BAY



Low bacteria

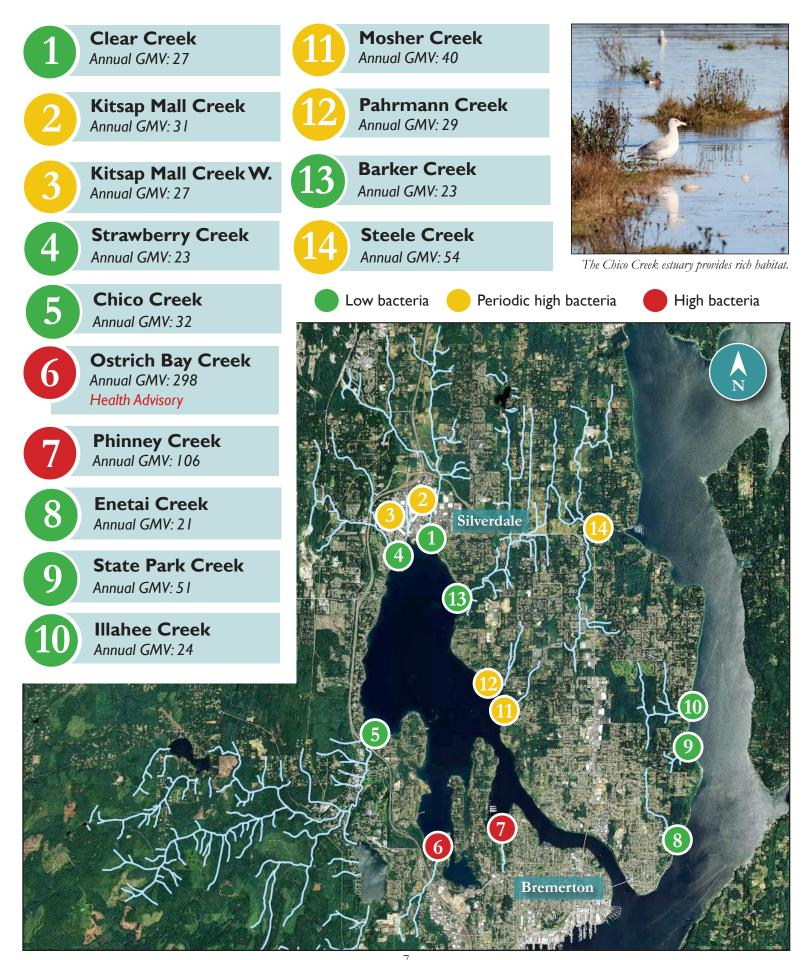
Periodic high bacteria

High bacteria

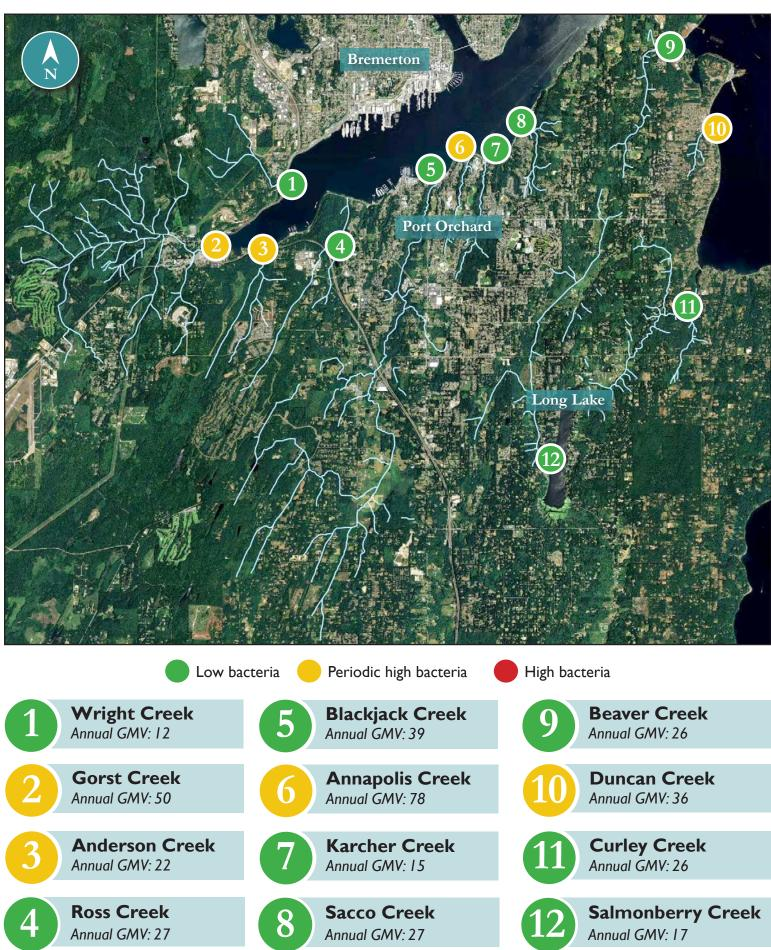




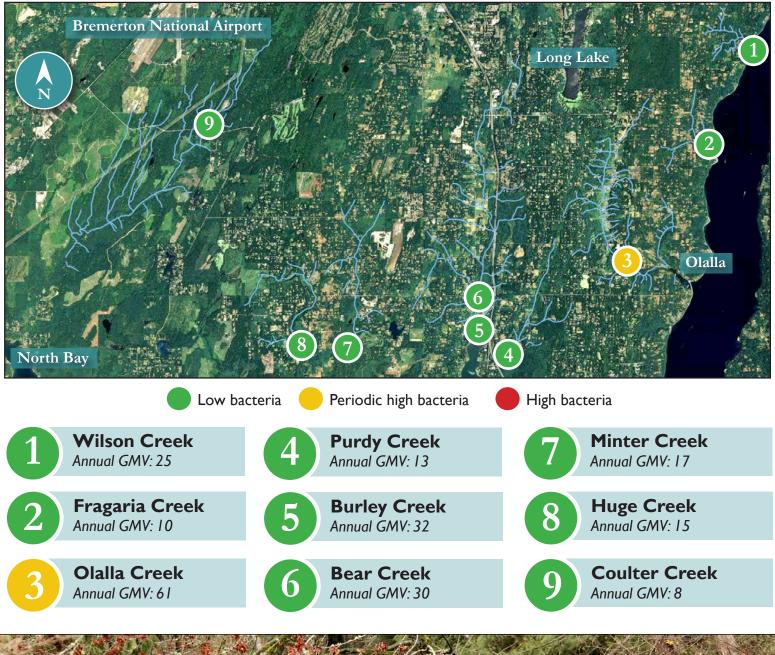
## 2019 Monitoring Results by Stream SILVERDALE / BREMERTON



## 2019 Monitoring Results by Stream PORT ORCHARD / SINCLAIR INLET

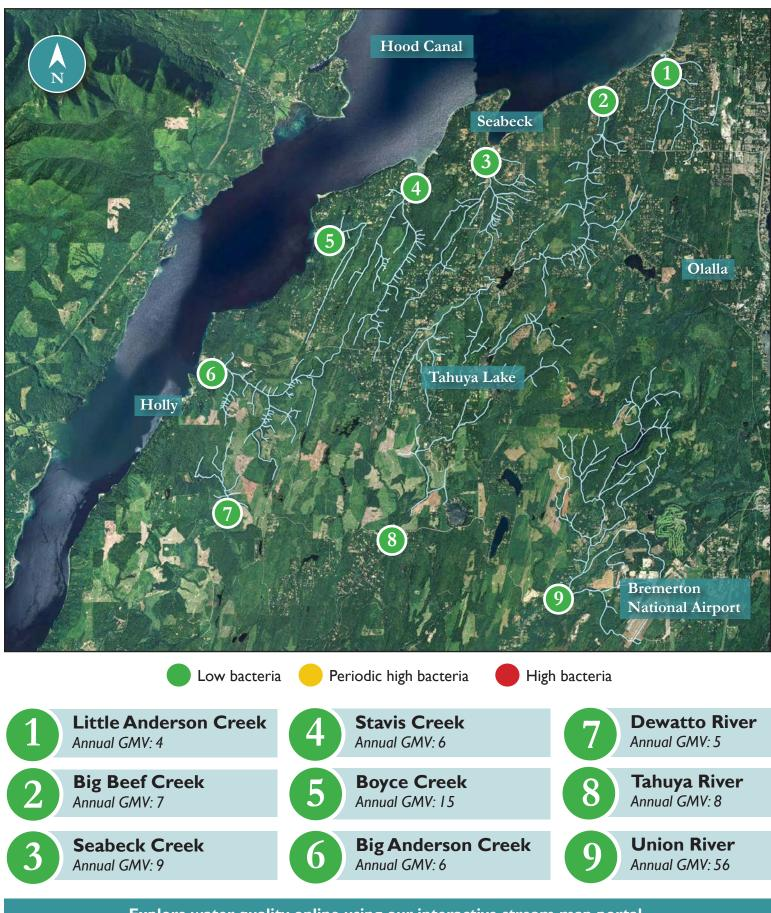


## 2019 Monitoring Results by Stream BURLEY / OLALLA





## 2019 Monitoring Results by Stream SEABECK / HOOD CANAL



Explore water quality online using our interactive stream map portal. Go to KitsapPublicHealth.org

## Water Quality in Kitsap Lakes

The Health District monitors for health risks at 17 lakes across Kitsap County during summer months to help prevent swimmers from getting sick. The Health District issues health advisories when water samples show high levels of E. coli bacteria at swimming areas, and when toxic cyanobacteria (blue-green algae) blooms are present.

E. coli indicate the presence of fecal pollution. Fecal pollution can carry viruses, harmful bacteria and other pathogens that make people sick. Some cyanobacteria blooms produce toxins. At high levels the toxins can make people sick and kill animals.

> Lake Symington

### Public Health Advisories for Lakes

The table below shows advisories issued during water year 2019.

Lake	Advisory	Dates
Island Lake	E. coli bacteria	8/29/19 - 9/18/19
Kitsap Lake	E. coli bacteria	10/16/18 - 1/04/19 6/13/19 - 6/19/19 7/11/19 - 7/17/19 7/24/19 - 9/25/19
Kitsap Lake	Toxic cyanobacteria	6/12/19 - 7/31/19 8/27/19 - ongoing
Long Lake	E. coli bacteria	8/29/19 - 9/18/19

Island Lake

Kitsap Lake

Mission Lake

Panther Lake

Sign up for alerts

subscribe.

If your family frequents swimming beaches during

the summer, sign up to receive health advisories

by email or text. Go to KitsapPublicHealth.org/

Current water quality advisories are posted at

KitsapPublicHealth.org/beaches. You can also

follow the Health District on Facebook, Twitter

and Instagram to stay up to date.

Lake Tahuyeh

Tiger Lake

Wildcat Lake

Long Lake

**Buck** Lake

Square Lake

Lake Flora

Helena Lake

Wicks Lake

Wye Lake

Carney Lake A LOS THE REAL PROPERTY AND A REAL PROPERTY OF

Horseshoe Lake

### Common Sources of Fecal Pollution



```
Illustration by Angie Berger
```

There are many sources of fecal pollution in surface water. Some sources, such as waste from wildlife, are difficult to prevent. Other sources, including sewage leaks and pet waste, can be prevented by people and organizations.

products.

### Simple steps to prevent water pollution



If your home has a septic system, be sure it's properly maintained.



Pick up after your pets at home and in public.



Properly dispose of medications. Go to MED-Project.org to find free disposal sites.

Use natural lawn care



Manage waste from your farm, garden or livestock.



Find more great ideas at CleanWaterKitsap.org.





The Kitsap Public Health District's water quality work is made possible by Clean Water Kitsap, a multi-agency partnership that receives funding from county stormwater fees.

Clean Water Kitsap protects people, property and natural resources by reducing flooding and stormwater runoff, and preventing stormwater pollution. Learn more at CleanWaterKitsap.org.



345 6th Street Suite 300 Bremerton, WA 98337

360-728-2235 kitsappublichealth.org

Photos and design by Tad Sooter Map imagery from Mapbox and Open Streetmap